Lamar Consolidated Independent School District Seguin Early Childhood Center

2023-2024 Campus Improvement Plan



Mission Statement

Seguin Early Childhood center provides quality early childhood education to ALL students.

Vision

Every student. Every day.

Table of Contents

Comprehensive Needs Assessment	4
Needs Assessment Overview	4
Demographics	6
Student Learning	9
Priority Problem Statements	10
Comprehensive Needs Assessment Data Documentation	11
Goals	13
Goal 1: 95% of Pre-K students will demonstrate proficiency by meeting the "Mastered" standard measured by the LCISD Pre-K Checklist. overall in Literacy and Numeracy	
Skills by the end of May 2024.	13
Goal 2: Attract, develop and retain a high quality workforce while keeping the retention rate at 100%.	25
Goal 3: By May 2024 instructional practices will increase from Proficient to Accomplished as measured by T-TESS (appraisal analysis) for 80% of all teachers.	31
Goal 4: By May 2024 Seguin Families will attend 2 out of 6 Family Engagement Sessions.	38
Goal 5: By May 2024 Seguin ECC will ensure a safe and positive environment as evidenced in EOY Survey at least 90% of families will indicate their child is safe at school.	. 43
State Compensatory	51
Budget for Seguin Early Childhood Center	51
Personnel for Seguin Early Childhood Center	51
Title I	52
2.2: Regular monitoring and revision	52
2.3: Available to parents and community in an understandable format and language	52
Campus Improvement Committee	53
Site-Based Decision Making Committee	54
Campus Funding Summary	55

Comprehensive Needs Assessment

Needs Assessment Overview

Needs Assessment Overview Summary

NEEDS ASSESSMENT OVERVIEW

The Seguin ECC campus SBDM and CIP Committee team reviewed various campus data to evaluate the overall goals or the district, to complete the campus program evaluation and to outline components of our 2023-2024 needs assessment. These steps were facilitated during the planning meeting on May 26, 2023. the following members were present:

Mary Ellen Rocha-Principal Stacy Perez-Instructional Coach Teresa Bradley-Teacher Alma Garcia-Teacher Anessa Freeman-Counselor Dr. Karen Mumphord-PreK Director Shattoiia Middleton-Teacher

CAMPUS TARGETS

We reviewed the EOY CLI data, student and teacher attendance data, student discipline records, and parent and staff surveys to determine the needs and goals for the 2022-2023 school year.

In an effort to produce continuous improvement for our student population and to educate a "well-rounded" student, the following priorities will be the focal point for the 2022-2023 school year:

1. Provide training and coaching for all Pre-K teachers and paraprofessionals in planning, workstations, social emotional development and instruction.

2. Provide training, coaching, resources for a standard phonics/phonemic awareness program. (Heggerty)

3. Implement Best Practices and monitor with monthly instructional rounds and weekly walk throughs.

4. Provide training and communication to all parents so they understand the learning objectives for their child and provide resources for them to help their child at home.

- 5. Continue implementing strategies and planning to improve learning of EL and at risk students.
- 6. Continue to focus on safe and secure schools, and SEL skills through Conscious Discipline.
- 7. Provide continuous staff development on digital learning apps and programs to enhance teaching and learning.

The CNA reviewed and revised on May 26th, for the 2023-2024 school year.

Demographics

Demographics Summary

NEEDS ASSESSMENT OVERVIEW

Seguin Early Childhood Center has a student population of approximately 297 students. The student body is 80.3% Hispanic, 13.1% African-American, 4.9% White, and 1.6% Two or More Races. The student body is 87.7% economically disadvantaged and 12.3% Non-Educationally Disadvantaged which qualifies our campus as a Title 1 school-wide campus.

We have approximately 38.3% identified as English Language Learners and 3.3% identified as Special Education.

STAFF INFORMATION

Total Staff-53

Teachers -18

Paraprofessionals-17

Classified -10

Auxilliary-8

Campus Administrator- 1

Librarian-1

Counselor-1

Custodial Staff-4

Cafeteria Staff-3

Diagnostician-1

Nurse-1

Seguin Early Childhood Center Generated by Plan4Learning.com

Demographics Strengths

Many of our students are Bilingual with English as their second language.

We have a full day Pre-K program as well as an Early Childhood Special Education classroom.

Our campus serves 4 and 5 year old students which allows us to focus on, not only the students academic growth, but their social emotional development as well.

We strive to promote a school climate that is based on high expectations for student achievement through differentiated and rigorous instruction.

Curriculum: Pre-K Guidelines, District Curriculum At A Glance

Conscious Discipline, PBIS, Balanced Literacy Implementation: CIRCLE, Guided Math as is evident in CIRCLE ENG. 90% and 88% for SPAN. on track. Assessments: CLI and Pre-K Checklist.

Technology Integration: Smart Start, Critical Thinking, Communication, Collaboration and Creativity/Problem Solving

Transitions: BOY Home to School and EOY Pre K to Kinder

(Field trips -Blessington Farms, Children's Discovery Museum.

Community/Parental Involvement: Arts and Crafts, Nutrition Class, Health Parent Cafes and Social Emotional Development.

Problem Statements Identifying Demographics Needs

Problem Statement 1 (Prioritized): Pre- K student enrollment is steadily growing due to district growth. **Root Cause:** Growth is due to Seguin ECC being the overflow campus for Tamarron, Frost and Austin Elementary. Surrounding zoned neighborhood has no room for developing.

Problem Statement 2 (Prioritized): Parental support is low. Root Cause: Since this may be the parents first time with a school-aged child, they may not have the ability or know how to best support their child in school.

Student Learning

Student Learning Summary

Student Achievement Summary

Our students enroll in school at about the same level and abilities since this is their first time in school. Our overall goal is to facilitate the learning of all students so that they all master the required skills set by the state Pre-K guidelines to be successful in school and in their next grade level. Based on assessment data the following strengths and needs were identified.

In the 2022-2023 school overall student achievement:

- 1. Pre-K Book/Print Knowledge 92%
- 2. Pre-K Rapid Letter Naming English 90% Dual 87%
- 3. CIRCLE Phonological Awareness Overall English 88% Dual 82%
- 4. CIRCLE Math Overall English 97% Dual 92%

Problem Statements Identifying Student Learning Needs

Problem Statement 1 (Prioritized): When students arrive at school their skill levels are unknown in the following CLI objectives that related to the established state Pre-K Guidelines: Social-Emotional, Physical, Cognitive, Language, Math and English Language Acquisition. **Root Cause:** First time enrolling in school with varied background experiences.

Problem Statement 2 (Prioritized): Some students need additional support and/or instruction in appropriate behaviors for a public school academic environment. **Root Cause:** Young children entering school for the first time may not have a fully developed behavioral skill set appropriate to a school or classroom environment. Emotional maturity is still developing.

Problem Statement 3 (Prioritized): Pre-K student enrollment is steadily growing due to district growth. **Root Cause:** Growth is due to Seguin ECC being the overflow campus for Tamarron, Frost and Austin Elementary. Surrounding zoned neighborhood has no room for developing.

Priority Problem Statements

Problem Statement 1: Some students need additional support and/or instruction in appropriate behaviors for a public school academic environment.

Root Cause 1: Young children entering school for the first time may not have a fully developed behavioral skill set appropriate to a school or classroom environment. Emotional maturity is still developing.

Problem Statement 1 Areas: Student Learning - School Processes & Programs

Problem Statement 2: Parental support is low.

Root Cause 2: Since this may be the parents first time with a school-aged child, they may not have the ability or know how to best support their child in school.

Problem Statement 2 Areas: Demographics - Perceptions

Problem Statement 3: Pre- K student enrollment is steadily growing due to district growth.

Root Cause 3: Growth is due to Seguin ECC being the overflow campus for Tamarron, Frost and Austin Elementary. Surrounding zoned neighborhood has no room for developing. Problem Statement 3 Areas: Demographics - Student Learning - School Processes & Programs - Perceptions

Problem Statement 4: When students arrive at school their skill levels are unknown in the following CLI objectives that related to the established state Pre-K Guidelines: Social-Emotional, Physical, Cognitive, Language, Math and English Language Acquisition.

Root Cause 4: First time enrolling in school with varied background experiences.

Problem Statement 4 Areas: Student Learning - School Processes & Programs

Comprehensive Needs Assessment Data Documentation

The following data were used to verify the comprehensive needs assessment analysis:

Improvement Planning Data

- District goals
- Campus goals
- HB3 Reading and math goals for PreK-3
- HB3 CCMR goals
- Performance Objectives with summative review (prior year)
- Campus/District improvement plans (current and prior years)
- Planning and decision making committee(s) meeting data

Accountability Data

- Student Achievement Domain
- Student Progress Domain
- Comprehensive, Targeted, and/or Additional Targeted Support Identification data

Student Data: Assessments

- Prekindergarten Self-Assessment Tool
- Texas approved PreK 2nd grade assessment data
- Grades that measure student performance based on the TEKS

Student Data: Student Groups

- Race and ethnicity data, including number of students, academic achievement, discipline, attendance, and rates of progress between groups
- Economically disadvantaged / Non-economically disadvantaged performance and participation data
- Special education/non-special education population including discipline, progress and participation data
- · At-risk/non-at-risk population including performance, progress, discipline, attendance, and mobility data

Student Data: Behavior and Other Indicators

- Attendance data
- Discipline records

Employee Data

- Professional learning communities (PLC) data
- Staff surveys and/or other feedback
- Teacher/Student Ratio
- State certified and high quality staff data
- Campus leadership data
- · Campus department and/or faculty meeting discussions and data
- Professional development needs assessment data
- Evaluation(s) of professional development implementation and impact

Seguin Early Childhood Center

• T-PESS data

Parent/Community Data

- Parent surveys and/or other feedback
- Parent engagement rate

Support Systems and Other Data

- Organizational structure data
- Processes and procedures for teaching and learning, including program implementation
- Communications data
- Capacity and resources data
- Budgets/entitlements and expenditures data
- Study of best practices

Goals

Goal 1: 95% of Pre-K students will demonstrate proficiency by meeting the "Mastered" standard measured by the LCISD Pre-K Checklist. overall in Literacy and Numeracy Skills by the end of May 2024.

Performance Objective 1: Engagement in Learning Experiences: To provide all Pre-K students with the opportunities for academic learning as well as make students school ready.

HB3 Goal

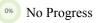
Evaluation Data Sources: Report Card Pre-K Checklist CLI Assessment

Summative Evaluation: Significant progress made toward meeting Objective

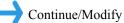
Strategy 1 Details	Formative Reviews		ews
Strategy 1: Incorporate Common Formative Assessment and Student Portfolios.		Formative	
Strategy's Expected Result/Impact: 95% of Pre-K students will achieve "Satisfactory Progress" in all academic areas which will be evaluated on Report Card, checklist and CLI.	Nov	Feb	June
Staff Responsible for Monitoring: Teachers EB Specialist Instructional Coach Librarian Principal	95%	95%	
Problem Statements: Student Learning 1 - School Processes & Programs 2			

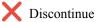
Strategy 2 Details	For	mative Rev	iews
Strategy 2: Teachers will utilize the Pre-K Road-maps in lesson planning.		Formative	
Strategy's Expected Result/Impact: 100% of teachers will implement the State Guide lines as evidenced in the Pre-K Road-maps. Staff Responsible for Monitoring: Teachers Instructional Coaches Administrator	Nov	Feb	June
TEA Priorities: Build a foundation of reading and math Problem Statements: Student Learning 1 - School Processes & Programs 2			
Strategy 3 Details	For	mative Revi	iews
Strategy 3: Incorporate Computer Based Instruction (Smart Start)		Formative	
Strategy's Expected Result/Impact: 85% of Pre-K students will achieve "Satisfactory Progress" in all academic areas reflected on Smart Start Progress Report. Staff Responsible for Monitoring: Teachers	Nov	Feb	June
Problem Statements: Student Learning 1 - School Processes & Programs 2	100%	100%	100%
Strategy 4 Details	For	mative Revi	iews
Strategy 4: Provide enriched language academic opportunities through instruction and assessments.		Formative	
Strategy's Expected Result/Impact: 90% of Pre-K students will achieve "Satisfactory Progress" in all academic areas reflected on Report Card, Pre K Checklist, Lesson Plan and CLI. Staff Responsible for Monitoring: Teachers	Nov	Feb	June
TEA Priorities: Build a foundation of reading and math Problem Statements: Student Learning 1 - School Processes & Programs 2			

Strategy 5 Details	For	mative Revi	iews
Strategy 5: Small group instruction in ELA and Math will be implemented with fidelity to ensure targeted progress every 9 weeks for all		Formative	
 Strategy's Expected Result/Impact: 90% of Pre-K students will achieve "Satisfactory Progress" in all academic areas reflected on Report Card, Pre-K Checklist and CLI. Staff Responsible for Monitoring: Teachers Instructional Coach EB Specialist Administrator 	Nov	Feb	June
Title I: 2.4 - TEA Priorities: Build a foundation of reading and math Problem Statements: Student Learning 1, 2 - School Processes & Programs 1, 2			
Strategy 6 Details	For	mative Revi	iews
Strategy 6: Monitor accommodations for Special Education students as indicated in their IEP.		Formative	
Strategy's Expected Result/Impact: Walkthroughs/observations	Nov	Feb	June
Lesson Plans Updated IEP's IEP signature sign off Data tracking sheet Staff Responsible for Monitoring: Administrator Diagnostician Speech Pathologist Instructional Coach EB Specialist Teachers Problem Statements: Student Learning 2 - School Processes & Programs 1	100%	100%	100%
Strategy 7 Details	For	mative Revi	iews
Strategy 7: Summer school provided for ESL & Emergent Bilingual Students.		Formative	-
Strategy's Expected Result/Impact: Summer School Enrollment Staff Responsible for Monitoring: Teachers EB Specialist	Nov N/A	Feb N/A	June
Problem Statements: Student Learning 1 - School Processes & Programs 2			



100%





Performance Objective 1 Problem Statements:

Student Learning

Problem Statement 1: When students arrive at school their skill levels are unknown in the following CLI objectives that related to the established state Pre-K Guidelines: Social-Emotional, Physical, Cognitive, Language, Math and English Language Acquisition. **Root Cause**: First time enrolling in school with varied background experiences.

Problem Statement 2: Some students need additional support and/or instruction in appropriate behaviors for a public school academic environment. **Root Cause**: Young children entering school for the first time may not have a fully developed behavioral skill set appropriate to a school or classroom environment. Emotional maturity is still developing.

School Processes & Programs

Problem Statement 1: Some students need additional support and/or instruction in appropriate behaviors for a public school academic environment. **Root Cause**: Young children entering school for the first time may not have a fully developed behavioral skill set appropriate to a school or classroom environment. Emotional maturity is still developing.

Problem Statement 2: When students arrive at school their skill levels are unknown in the following CLI objectives that related to the established state Pre-K Guidelines: Social-Emotional, Physical, Cognitive, Language, Math and English Language Acquisition. **Root Cause**: First time enrolling in school with varied background experiences. **Goal 1:** 95% of Pre-K students will demonstrate proficiency by meeting the "Mastered" standard measured by the LCISD Pre-K Checklist. overall in Literacy and Numeracy Skills by the end of May 2024.

Performance Objective 2: Early Literacy: To introduce and increase the verbal and cognitive skills of all Pre-K students using a variety of pre-reading and pre-writing activities.

HB3 Goal

Evaluation Data Sources: Report Card, Pre-K Checklist, CLI Assessment, Lesson plans, Small Group Lesson Plans, walk through data, Smart Start Reports, writing conference portfolios and student writing samples.

Strategy 1 Details	For	Formative Reviews	
Strategy 1: Refinement of balanced literacy by providing appropriate research based materials.		Formative	
 Strategy's Expected Result/Impact: Summative: 90% of Pre-K students will achieve "satisfactory progress" in the academic development area of LA Staff Responsible for Monitoring: Administrator Instructional Coach EB Specialist Teachers Librarian Problem Statements: Student Learning 1 - School Processes & Programs 2 	Nov 90%	Feb 90%	June
Strategy 2 Details	For	mative Revi	ews
Strategy 2: Build writing and literacy skills through Matt Glover's writing strategies.		Formative	
 Strategy's Expected Result/Impact: 90% of Pre-K students will achieve "satisfactory progress" in the academic development area of LA. Staff Responsible for Monitoring: Teachers Instructional Coach EB Specialist Administrator ESF Levers: Lever 5: Effective Instruction Problem Statements: Student Learning 1, 2 - School Processes & Programs 1, 2	Nov 60%	Feb	June

Strategy 3 Details	For	mative Revi	ews
Strategy 3: Utilize Computer based Reading and Math instruction (Smart Start)		Formative	
Strategy's Expected Result/Impact: 85% of Pre-K students will be on Step 3 in Math and Reading.	Nov	Feb	June
Staff Responsible for Monitoring: Teachers			
Problem Statements: Student Learning 1, 2 - School Processes & Programs 1, 2	75%	100%	100%
Strategy 4 Details	For	mative Revi	ews
Strategy 4: Implementation of CLI enrichment activities.		Formative	
Strategy's Expected Result/Impact: Summative: 95% of Pre-K students will achieve "satisfactory progress" in the academic	Nov	Feb	June
development area of ELA.			
Staff Responsible for Monitoring: Teachers Instructional Coach	85%	90%	
EB Specialist			
Administrator			
Problem Statements: Student Learning 1, 2 - School Processes & Programs 1, 2			
Stratagy 5 Datails	For	mativa Ravi	OWC
Strategy 5 Details	For	mative Revi	ews
Strategy 5: Provide multisensory activities by incorporating all the components of balanced literacy.		Formative	
	For Nov		ews June
Strategy 5: Provide multisensory activities by incorporating all the components of balanced literacy. Strategy's Expected Result/Impact: Summative: 90% of Pre-K students will achieve "satisfactory progress" in the academic development area of LA.	Nov	Formative Feb	June
Strategy 5: Provide multisensory activities by incorporating all the components of balanced literacy. Strategy's Expected Result/Impact: Summative: 90% of Pre-K students will achieve "satisfactory progress" in the academic		Formative	
 Strategy 5: Provide multisensory activities by incorporating all the components of balanced literacy. Strategy's Expected Result/Impact: Summative: 90% of Pre-K students will achieve "satisfactory progress" in the academic development area of LA. Staff Responsible for Monitoring: Teachers Instructional Coach EB Specialist 	Nov	Formative Feb	June
 Strategy 5: Provide multisensory activities by incorporating all the components of balanced literacy. Strategy's Expected Result/Impact: Summative: 90% of Pre-K students will achieve "satisfactory progress" in the academic development area of LA. Staff Responsible for Monitoring: Teachers Instructional Coach 	Nov	Formative Feb	June
 Strategy 5: Provide multisensory activities by incorporating all the components of balanced literacy. Strategy's Expected Result/Impact: Summative: 90% of Pre-K students will achieve "satisfactory progress" in the academic development area of LA. Staff Responsible for Monitoring: Teachers Instructional Coach EB Specialist 	Nov	Formative Feb	June
 Strategy 5: Provide multisensory activities by incorporating all the components of balanced literacy. Strategy's Expected Result/Impact: Summative: 90% of Pre-K students will achieve "satisfactory progress" in the academic development area of LA. Staff Responsible for Monitoring: Teachers Instructional Coach EB Specialist Administrator 	Nov	Formative Feb	June

Strategy 6 Details	For	Formative Reviews	
Strategy 6: Implement early intervention strategies for students with reading and writing difficulties (small group instruction and coaching).		Formative	
 Strategy's Expected Result/Impact: Summative: 90% of Pre-K students will achieve "satisfactory progress" in the academic development area of LA. Staff Responsible for Monitoring: Teachers Instructional Coach EB Specialist Administrator Title I: 2.6 Problem Statements: Student Learning 1, 2 - School Processes & Programs 1, 2	Nov 80%	Feb	June
Strategy 7 Details	For	mative Revi	ews
Strategy 7: Utilize SCE and Title I Budget for Personnel.		Formative	
 Strategy's Expected Result/Impact: Students will be provided with adequate support in and out of the classroom to enhance their learning. Staff Responsible for Monitoring: All Staff Title I: 2.6 Problem Statements: Student Learning 2 - School Processes & Programs 1 Funding Sources: Pre-K Personnel - 199 PIC 30 State SCE Title I-A, Schoolwide Activit - \$1,490,064.54, Librarian - 211 Title I, Part A - \$71,750 	Nov	Feb	June 100%
No Progress Accomplished -> Continue/Modify X Discontinue	e		

Performance Objective 2 Problem Statements:

Student Learning

Problem Statement 1: When students arrive at school their skill levels are unknown in the following CLI objectives that related to the established state Pre-K Guidelines: Social-Emotional, Physical, Cognitive, Language, Math and English Language Acquisition. **Root Cause**: First time enrolling in school with varied background experiences.

Problem Statement 2: Some students need additional support and/or instruction in appropriate behaviors for a public school academic environment. **Root Cause**: Young children entering school for the first time may not have a fully developed behavioral skill set appropriate to a school or classroom environment. Emotional maturity is still developing.

School Processes & Programs

Problem Statement 1: Some students need additional support and/or instruction in appropriate behaviors for a public school academic environment. **Root Cause**: Young children entering school for the first time may not have a fully developed behavioral skill set appropriate to a school or classroom environment. Emotional maturity is still developing.

School Processes & Programs

Problem Statement 2: When students arrive at school their skill levels are unknown in the following CLI objectives that related to the established state Pre-K Guidelines: Social-Emotional, Physical, Cognitive, Language, Math and English Language Acquisition. **Root Cause**: First time enrolling in school with varied background experiences. **Goal 1:** 95% of Pre-K students will demonstrate proficiency by meeting the "Mastered" standard measured by the LCISD Pre-K Checklist. overall in Literacy and Numeracy Skills by the end of May 2024.

Performance Objective 3: Hands-on learning: To provide a variety of hands-on experiences in Math, Science, Social Studies and ELA instruction so that all Pre-K students form meaningful connections between everyday life situations and learning activities.

HB3 Goal

Evaluation Data Sources: Report card, CLI Assessment, Walk Throughs, Anchor Charts, Letter Walls, Science Lab Activities, Flower Beds, Math Small Group Lesson Plans, Pre-K checklist and progress reports.

Strategy 1 Details	For	Formative Reviews		
tegy 1: Implement small group Math instruction to develop mathematical concepts using concrete hands on activities.		Formative		
Strategy's Expected Result/Impact: Summative-90% of Pre-K students will make satisfactory progress in Math	Nov	Feb	June	
Staff Responsible for Monitoring: Instructional Coach EB Specialist Teachers Administrator	85%	100%	100%	
Problem Statements: Student Learning 1, 2 - School Processes & Programs 1, 2 Strategy 2 Details	For	mativa Pavi	aws	
	Formative Reviews			
	101		ews	
Strategy 2: Implementation of common vocabulary for Pre-K students through the sheltered instructional method of teaching vocabulary. Strategy's Expected Result/Impact: 90% of Pre-K students will make satisfactory progress in LA, Math, Science and Social Studies.	Nov	Formative Feb	June	
Strategy 2: Implementation of common vocabulary for Pre-K students through the sheltered instructional method of teaching vocabulary.		Formative		

Strategy 3 Details	For	mative Revi	ews
Strategy 3: Implementation of strategies from Balanced Literacy Training.		Formative	
Strategy's Expected Result/Impact: Summative-90% of Pre-K students will make satisfactory progress in all academic areas.	Nov	Feb	June
Staff Responsible for Monitoring: Teachers Instructional Coach EB Specialist	90%	90%	
Problem Statements: Student Learning 1 - School Processes & Programs 2			
Strategy 4 Details	For	mative Revi	ews
Strategy 4: Students will utilize the Science Lab and Campus Garden to investigate the world around them by conducting hands-on		Formative	
experiments using the science process.	Nov	Feb	June
 Strategy's Expected Result/Impact: Students will demonstrate acquisition of Science Guidelines through non-linguistic representations such as Science Lab experiments and the maintenance of the Campus Garden. Staff Responsible for Monitoring: Teachers Administrator 	50%	50%	
Title I: 2.5			
Problem Statements: Student Learning 1, 2 - School Processes & Programs 1, 2			
No Progress Accomplished Continue/Modify X Discontinue	e		

Performance Objective 3 Problem Statements:

Student Learning

Problem Statement 1: When students arrive at school their skill levels are unknown in the following CLI objectives that related to the established state Pre-K Guidelines: Social-Emotional, Physical, Cognitive, Language, Math and English Language Acquisition. **Root Cause**: First time enrolling in school with varied background experiences.

Problem Statement 2: Some students need additional support and/or instruction in appropriate behaviors for a public school academic environment. **Root Cause**: Young children entering school for the first time may not have a fully developed behavioral skill set appropriate to a school or classroom environment. Emotional maturity is still developing.

School Processes & Programs

Problem Statement 1: Some students need additional support and/or instruction in appropriate behaviors for a public school academic environment. **Root Cause**: Young children entering school for the first time may not have a fully developed behavioral skill set appropriate to a school or classroom environment. Emotional maturity is still developing.

Problem Statement 2: When students arrive at school their skill levels are unknown in the following CLI objectives that related to the established state Pre-K Guidelines: Social-Emotional, Physical, Cognitive, Language, Math and English Language Acquisition. **Root Cause**: First time enrolling in school with varied background experiences. **Goal 1:** 95% of Pre-K students will demonstrate proficiency by meeting the "Mastered" standard measured by the LCISD Pre-K Checklist. overall in Literacy and Numeracy Skills by the end of May 2024.

Performance Objective 4: Supplemental Funding Sources: District budget will be supplemented with other funding sources to increase the overall improvement of teaching and learning for all Pre-K Students.

HB3 Goal

Evaluation Data Sources: Meeting Agendas Grants Awarded Report Cards, Pre-K Checklist and Student Portfolios

Strategy 1 Details	For	Formative Reviews		
Strategy 1: 1. Incorporate monthly budget meetings with SBDMT to discuss available funds towards academic programs.		Formative		
Strategy's Expected Result/Impact: Alignment of academic programs to better serve our students.	Nov	Feb	June	
Staff Responsible for Monitoring: Administrator				
Site based committee	50%	85%		
ESF Levers:				
Lever 5: Effective Instruction				
Problem Statements: Demographics 2 - Perceptions 1				
Strategy 2 Details	For	mative Revi	iews	
Strategy 2: 2. Plan and submit LEAF Grant Applications to fund Pre-K Programs and /or materials designed to promote academic progress.		Formative		
Strategy's Expected Result/Impact: Increase student academic achievement and/or social emotional development.	Nov	Feb	June	
Staff Responsible for Monitoring: Teachers				
Administrator	100%	100%	100%	
Problem Statements: Demographics 2 - Student Learning 2 - School Processes & Programs 1 - Perceptions 1				

Strategy 3 Details	For	mative Revi	ews
Strategy 3: 3. Identification and procurement of materials and activities with Bilingual/ESL funds to address the needs of EBs.		Formative	
Strategy's Expected Result/Impact: Summative-90% of Pre-K EL students will achieve satisfactory progress as indicated on the report	Nov	Feb	June
card, Pre-K checklist and student portfolios. Staff Responsible for Monitoring: Teachers EB Specialist	80%	85%	
TEA Priorities: Build a foundation of reading and math, Improve low-performing schools Problem Statements: Student Learning 1, 2 - School Processes & Programs 1, 2 Funding Sources: Literacy and Work station Materials - 199 PIC 25 State Bilingual/ESL - \$4,224			
No Progress Accomplished -> Continue/Modify X Discontinu	9		

Performance Objective 4 Problem Statements:

Demographics

Problem Statement 2: Parental support is low. Root Cause: Since this may be the parents first time with a school-aged child, they may not have the ability or know how to best support their child in school.

Student Learning

Problem Statement 1: When students arrive at school their skill levels are unknown in the following CLI objectives that related to the established state Pre-K Guidelines: Social-Emotional, Physical, Cognitive, Language, Math and English Language Acquisition. **Root Cause**: First time enrolling in school with varied background experiences.

Problem Statement 2: Some students need additional support and/or instruction in appropriate behaviors for a public school academic environment. **Root Cause**: Young children entering school for the first time may not have a fully developed behavioral skill set appropriate to a school or classroom environment. Emotional maturity is still developing.

School Processes & Programs

Problem Statement 1: Some students need additional support and/or instruction in appropriate behaviors for a public school academic environment. **Root Cause**: Young children entering school for the first time may not have a fully developed behavioral skill set appropriate to a school or classroom environment. Emotional maturity is still developing.

Problem Statement 2: When students arrive at school their skill levels are unknown in the following CLI objectives that related to the established state Pre-K Guidelines: Social-Emotional, Physical, Cognitive, Language, Math and English Language Acquisition. **Root Cause**: First time enrolling in school with varied background experiences.

Perceptions

Problem Statement 1: Parental support is low. Root Cause: Since this may be the parents first time with a school-aged child, they may not have the ability or know how to best support their child in school.

Goal 2: Attract, develop and retain a high quality workforce while keeping the retention rate at 100%.

Performance Objective 1: Retention and Professional Development of staff: To increase the opportunities for staff to develop skills, collaborate and network to improve their T-Tess evaluations and meet their SLO Goals.

Evaluation Data Sources: T-TESS Evaluations Walk throughs SLO Goal Completion PLC's Learning Walks Lesson Plans/Scheduled planning time Instructional Rounds BOY Professional Development Coaching logs

Strategy 1 Details	For	Formative Reviews		
Strategy 1: Provide ongoing technology support for staff.		Formative		
Strategy's Expected Result/Impact: Increase staff technology efficiency level from beginning to intermediate and intermediate to advanced.	Nov	Feb	June	
 Staff Responsible for Monitoring: Librarian Teachers Administrator District Digital Learning Specialist Problem Statements: Student Learning 2 - School Processes & Programs 1 	85%	85%		
Strategy 2 Details	For	mative Revi	ews	
Strategy 2: Review Climate Survey results and make necessary changes.		Formative		
Strategy's Expected Result/Impact: 100% of the staff will respond that "most of the time" they feel the training provided impacts their job performance positively.	Nov	Feb	June	
Staff Responsible for Monitoring: Site Based Committee Principal	40%	80%		
Problem Statements: Student Learning 1, 2 - School Processes & Programs 1, 2				

Strategy 3 Details	For	mative Revi	iews
egy 3: Utilize Professional Learning Communities to disaggregate data to ensure students' needs are being met.		Formative	
Strategy's Expected Result/Impact: 100% of the staff will respond that "most of the time" they feel the training provided impacts their job performance positively.	Nov	Feb	June
Staff Responsible for Monitoring: Instructional Coach EB Specialist Teachers Administrator	60%	85%	
Problem Statements: Student Learning 1, 2 - School Processes & Programs 1, 2			
Strategy 4 Details	For	mative Rev	iews
Strategy 4: Plan and provide monthly 1/2 day planning.		Formative	
Strategy's Expected Result/Impact: 100% of first year teachers will respond that "most of the time" they feel the training provided impacts their job performance positively on the Campus Climate Survey. Staff Responsible for Monitoring: Administrator 1st year teachers	Nov 80%	Feb	June
TEA Priorities: Recruit, support, retain teachers and principals			
Problem Statements: Demographics 1 - Student Learning 3 - School Processes & Programs 3 - Perceptions 2			
Strategy 5 Details	For	mative Rev	iews
Strategy 5: Integrate T-TESS Evaluations as a means of providing timely and goal specific feedback.	Formative		
Strategy's Expected Result/Impact: Provide staff professional development opportunities to address needs identified through T-TESS Evaluations.	Nov	Feb	June
Staff Responsible for Monitoring: Administrator	60%	80%	
TEA Priorities:			
Recruit, support, retain teachers and principals			
Problem Statements: Student Learning 1 - School Processes & Programs 2			

Strategy 6 Details	For	rmative Revi	iews
Strategy 6: Provide Sheltered Instruction Training and support for staff.		Formative	
Strategy's Expected Result/Impact: Continued support in the development of content knowledge, language proficiency, and academic skills for EBs.	Nov	Feb	June
Staff Responsible for Monitoring: EB Specialist Teachers	100%	100%	100%
TEA Priorities: Build a foundation of reading and math - ESF Levers: Lever 5: Effective Instruction Problem Statements: Student Learning 2 - School Processes & Programs 1			
Strategy 7 Details	For	mative Rev	iews
Strategy 7: EB Specialist and Instructional Coach will assist teachers with the implementation of the Pre-K Curriculum, Differentiation and		Formative	
Past Practices to help at risk students			T
Best Practices to help at-risk students.	Nov	Feb	June
 Strategy's Expected Result/Impact: Summative-90% of Pre-K students will achieve satisfactory progress in Math, Science, Language Arts and Social Studies. Staff Responsible for Monitoring: Administrator Teachers Instructional Coach EB Specialist 	Nov 80%	90%	June

Performance Objective 1 Problem Statements:

Demographics

Problem Statement 1: Pre- K student enrollment is steadily growing due to district growth. **Root Cause**: Growth is due to Seguin ECC being the overflow campus for Tamarron, Frost and Austin Elementary. Surrounding zoned neighborhood has no room for developing.

Student Learning

Problem Statement 1: When students arrive at school their skill levels are unknown in the following CLI objectives that related to the established state Pre-K Guidelines: Social-Emotional, Physical, Cognitive, Language, Math and English Language Acquisition. **Root Cause**: First time enrolling in school with varied background experiences.

Student Learning

Problem Statement 2: Some students need additional support and/or instruction in appropriate behaviors for a public school academic environment. **Root Cause**: Young children entering school for the first time may not have a fully developed behavioral skill set appropriate to a school or classroom environment. Emotional maturity is still developing.

Problem Statement 3: Pre- K student enrollment is steadily growing due to district growth. **Root Cause**: Growth is due to Seguin ECC being the overflow campus for Tamarron, Frost and Austin Elementary. Surrounding zoned neighborhood has no room for developing.

School Processes & Programs

Problem Statement 1: Some students need additional support and/or instruction in appropriate behaviors for a public school academic environment. **Root Cause**: Young children entering school for the first time may not have a fully developed behavioral skill set appropriate to a school or classroom environment. Emotional maturity is still developing.

Problem Statement 2: When students arrive at school their skill levels are unknown in the following CLI objectives that related to the established state Pre-K Guidelines: Social-Emotional, Physical, Cognitive, Language, Math and English Language Acquisition. **Root Cause**: First time enrolling in school with varied background experiences.

Problem Statement 3: Pre- K student enrollment is steadily growing due to district growth. **Root Cause**: Growth is due to Seguin ECC being the overflow campus for Tamarron, Frost and Austin Elementary. Surrounding zoned neighborhood has no room for developing.

Perceptions

Problem Statement 2: Pre- K student enrollment is steadily growing due to district growth. **Root Cause**: Growth is due to Seguin ECC being the overflow campus for Tamarron, Frost and Austin Elementary. Surrounding zoned neighborhood has no room for developing.

Goal 2: Attract, develop and retain a high quality workforce while keeping the retention rate at 100%.

Performance Objective 2: Increase Staff Morale: To provide activities and events to help build staff morale, motivation and retain high quality teachers.

High Priority

Evaluation Data Sources: Monthly Planning Meetings (Sunshine Committee) Social media postings Staff Feedback Campus Calendar

Strategy 1 Details	Fo	rmative Revi	iews
Strategy 1: Utilize Sunshine Club Committee to plan and implement campus social events and team building activities. (Target Group	p: All	Formative	
Staff) Strategy's Expected Result/Impact: Build strong relational capacity. Foster collegiality among all staff members. Staff Responsible for Monitoring: Counselor Sunshine Committee Administrator Librarian	Nov 85%	Feb	June
TEA Priorities: Recruit, support, retain teachers and principals - ESF Levers: Lever 3: Positive School Culture Problem Statements: Student Learning 1 - School Processes & Programs 2			

Strategy 2 Details	For	mative Revi	ews
Strategy 2: Provide new teachers with a campus/district mentor, monthly New Teacher Meetings, and campus coaching throughout the year.		Formative	
(Target Group: new teachers)	Nov	Feb	June
Strategy's Expected Result/Impact: Retain teachers Increase motivation Build relational capacity	100%	100%	100%
Staff Responsible for Monitoring: Administrator Teacher Mentor(s)			
TEA Priorities:			
Recruit, support, retain teachers and principals			
- ESF Levers: Lever 3: Positive School Culture			
Problem Statements: Demographics 1 - Student Learning 1, 3 - School Processes & Programs 2, 3 - Perceptions 2			
No Progress Accomplished Continue/Modify X Discontinue	e		

Performance Objective 2 Problem Statements:

Demographics					
Problem Statement 1 : Pre- K student enrollment is steadily growing due to district growth. Frost and Austin Elementary. Surrounding zoned neighborhood has no room for developing.	Root Cause: Growth is due to Seguin ECC being the overflow campus for Tamarron,				
Student Le	earning				
Problem Statement 1: When students arrive at school their skill levels are unknown in the following CLI objectives that related to the established state Pre-K Guidelines: Social- Emotional, Physical, Cognitive, Language, Math and English Language Acquisition. Root Cause: First time enrolling in school with varied background experiences.					
Problem Statement 3 : Pre- K student enrollment is steadily growing due to district growth. Frost and Austin Elementary. Surrounding zoned neighborhood has no room for developing.	Root Cause: Growth is due to Seguin ECC being the overflow campus for Tamarron,				
School Processes & Programs					
Problem Statement 2 : When students arrive at school their skill levels are unknown in the f Emotional, Physical, Cognitive, Language, Math and English Language Acquisition. Root					
Problem Statement 3 : Pre- K student enrollment is steadily growing due to district growth. Frost and Austin Elementary. Surrounding zoned neighborhood has no room for developing.					
Perceptions					
Problem Statement 2 : Pre- K student enrollment is steadily growing due to district growth. Frost and Austin Elementary. Surrounding zoned neighborhood has no room for developing.					

Goal 3: By May 2024 instructional practices will increase from Proficient to Accomplished as measured by T-TESS (appraisal analysis) for 80% of all teachers.

Performance Objective 1: To provide training and support for campus planning and school improvement efforts to assure consistency in meeting the needs of the campus.

Evaluation Data Sources: Site based/PLC Agendas/meeting notes

Teacher Feedback Canvas Level Up Campus Calendar PLC Agenda Coaching Logs Team Planning Notes Learning Walk Feedback Forms Purchase Orders Budget Allocations

Strategy 1 Details	For	mative Revi	ews
Strategy 1: Site based team will meet at least 6 times per school year to review and adjust CIP to plan for the school year.		Formative	
Strategy's Expected Result/Impact: CIP adjustment/refinement	Nov	Feb	June
Address campus needs Staff Responsible for Monitoring: Site based committee			
Administrator	85%	90%	
ESF Levers:			
Lever 1: Strong School Leadership and Planning			
Problem Statements: Demographics 2 - Student Learning 1 - School Processes & Programs 2 - Perceptions 1			

Strategy 2: Plan and implement Professional Learning Communities, Instructional Rounds, Team Planning, Learning Walks and Coaching Nov Feb Strategy's Expected Result/Impact: Refinement and adjustment of instructional practices Nov Feb Strategy is Expected Result/Impact: Refinement and adjustment of instructional practices Nov Feb Strategy is Expected Result/Impact: Refinement and adjustment of instructional practices Strategy is Expected Result/Impact: Teachers Nov Feb Instructional Coach EB Specialist Administrator Strategy is Expected Result/Impact: Instruction Provide the struction Provide the struction is trategy is Details Formative Review Strategy 3: Ongoing technology support on any and all aspects of technology. Strategy is Expected Result/Impact: Increase staff technology skills from proficient to advanced Nov Feb Strategy is Expected Result/Impact: Librarian Teachers Administrator Impact is the struction is the structice is the struction is the struction is the struction is the struc	
Strategy's Expected Result/Impact: Refinement and adjustment of instructional practices INOV Feb Staff Responsible for Monitoring: Teachers Instructional Coach EB Specialist Administrator TEA Priorities: Build a foundation of reading and math 90% - ESF Levers: Lever 5: Effective Instruction Problem Statements: Demographics 1 - Student Learning 3 - School Processes & Programs 3 - Perceptions 2 Formative Review Strategy 3: Ongoing technology support on any and all aspects of technology. Strategy's Expected Result/Impact: Increase staff technology skills from proficient to advanced Nov Feb Staff Responsible for Monitoring: Librarian Teachers Administrator 10% 90%	
Strategy's Expected Result/Impact: Refinement and adjustment of instructional practices Staff Responsible for Monitoring: Teachers Instructional Coach EB Specialist Administrator TEA Priorities: Build a foundation of reading and math - ESF Levers: Lever 5: Effective Instruction Problem Statements: Demographics 1 - Student Learning 3 - School Processes & Programs 3 - Perceptions 2 Formative Review Strategy 3: Ongoing technology support on any and all aspects of technology. Strategy's Expected Result/Impact: Increase staff technology skills from proficient to advanced Staff Responsible for Monitoring: Librarian Teachers Administrator	June
Instructional Coach EB Specialist Administrator TEA Priorities: Build a foundation of reading and math - ESF Levers: Lever 5: Effective Instruction Problem Statements: Demographics 1 - Student Learning 3 - School Processes & Programs 3 - Perceptions 2 Strategy 3: Ongoing technology support on any and all aspects of technology. Strategy 3: Ongoing technology support on any and all aspects of technology. Strategy's Expected Result/Impact: Increase staff technology skills from proficient to advanced Strategy's Expected Result/Impact: Increase staff technology skills from proficient to advanced Staff Responsible for Monitoring: Librarian Teachers Administrator	oune
Instructional Coden EB Specialist Administrator TEA Priorities: Build a foundation of reading and math • ESF Levers: Lever 5: Effective Instruction Problem Statements: Demographics 1 - Student Learning 3 - School Processes & Programs 3 - Perceptions 2 Strategy 3 Details Formative Revier Strategy 3: Ongoing technology support on any and all aspects of technology. Strategy 3: Ongoing technology support on any and all aspects of technology. Strategy 3: Congoing technology support on any and all aspects of technology. Strategy 3: Congoing technology support on any and all aspects of technology. Strategy 6: Strategy 6: Strategy 6: Strategy 6: Strategy 7: Supposible for Monitoring: Librarian Teachers Administrator	
Administrator TEA Priorities: Build a foundation of reading and math • ESF Levers: Lever 5: Effective Instruction Problem Statements: Demographics 1 - Student Learning 3 - School Processes & Programs 3 - Perceptions 2 Strategy 3 Details Formative Review Strategy 3: Ongoing technology support on any and all aspects of technology. Strategy's Expected Result/Impact: Increase staff technology skills from proficient to advanced Nov Feb Staff Responsible for Monitoring: Librarian Teachers Administrator 90%	
TEA Priorities: Build a foundation of reading and math - ESF Levers: - ESF Levers: <td></td>	
Build a foundation of reading and math - ESF Levers: Lever 5: Effective Instruction Problem Statements: Demographics 1 - Student Learning 3 - School Processes & Programs 3 - Perceptions 2 Formative Revier Strategy 3 Details Formative Revier Strategy 3: Ongoing technology support on any and all aspects of technology. Strategy's Expected Result/Impact: Increase staff technology skills from proficient to advanced Nov Feb Staff Responsible for Monitoring: Librarian Teachers Administrator Responsible for Monitoring: Librarian 1000000000000000000000000000000000000	
- ESF Levers: Lever 5: Effective Instruction Problem Statements: Demographics 1 - Student Learning 3 - School Processes & Programs 3 - Perceptions 2 Formative Revie Strategy 3 Details Formative Revie Strategy 3: Ongoing technology support on any and all aspects of technology. Formative Strategy's Expected Result/Impact: Increase staff technology skills from proficient to advanced Nov Staff Responsible for Monitoring: Librarian Teachers Administrator 485%	
Lever 5: Effective Instruction Problem Statements: Demographics 1 - Student Learning 3 - School Processes & Programs 3 - Perceptions 2 Formative Review Strategy 3: Ongoing technology support on any and all aspects of technology. Formative Strategy's Expected Result/Impact: Increase staff technology skills from proficient to advanced Nov Feb Staff Responsible for Monitoring: Librarian Teachers Administrator 65% 90%	
Problem Statements: Demographics 1 - Student Learning 3 - School Processes & Programs 3 - Perceptions 2 Image: Comparison of the	
Strategy 3 Details Formative Revie Strategy 3: Ongoing technology support on any and all aspects of technology. Formative Strategy's Expected Result/Impact: Increase staff technology skills from proficient to advanced Nov Feb Staff Responsible for Monitoring: Librarian Teachers Administrator 685% 90%	
Strategy 3: Ongoing technology support on any and all aspects of technology. Formative Strategy's Expected Result/Impact: Increase staff technology skills from proficient to advanced Nov Feb Staff Responsible for Monitoring: Librarian Teachers 685% 90% Administrator 90% 90% 90%	
Strategy's Expected Result/Impact: Increase staff technology skills from proficient to advanced Nov Feb Staff Responsible for Monitoring: Librarian Teachers 00% 90% Administrator 90% 90% 90%	VS
Staff Responsible for Monitoring: Librarian Teachers Administrator	
Staff Responsible for Monitoring: Librarian Teachers Administrator	June
Administrator	
Administrator	
Lever 5: Effective Instruction	
Problem Statements: Demographics 1 - Student Learning 1, 3 - School Processes & Programs 2, 3 - Perceptions 2	
No Progress Accomplished	

Performance Objective 1 Problem Statements:

Demographics

Problem Statement 1: Pre- K student enrollment is steadily growing due to district growth. **Root Cause**: Growth is due to Seguin ECC being the overflow campus for Tamarron, Frost and Austin Elementary. Surrounding zoned neighborhood has no room for developing.

Problem Statement 2: Parental support is low. **Root Cause**: Since this may be the parents first time with a school-aged child, they may not have the ability or know how to best support their child in school.

Student Learning

Problem Statement 1: When students arrive at school their skill levels are unknown in the following CLI objectives that related to the established state Pre-K Guidelines: Social-Emotional, Physical, Cognitive, Language, Math and English Language Acquisition. **Root Cause**: First time enrolling in school with varied background experiences.

Problem Statement 3: Pre- K student enrollment is steadily growing due to district growth. **Root Cause**: Growth is due to Seguin ECC being the overflow campus for Tamarron, Frost and Austin Elementary. Surrounding zoned neighborhood has no room for developing.

School Processes & Programs

Problem Statement 2: When students arrive at school their skill levels are unknown in the following CLI objectives that related to the established state Pre-K Guidelines: Social-Emotional, Physical, Cognitive, Language, Math and English Language Acquisition. **Root Cause**: First time enrolling in school with varied background experiences.

Problem Statement 3: Pre- K student enrollment is steadily growing due to district growth. **Root Cause**: Growth is due to Seguin ECC being the overflow campus for Tamarron, Frost and Austin Elementary. Surrounding zoned neighborhood has no room for developing.

Perceptions

Problem Statement 1: Parental support is low. Root Cause: Since this may be the parents first time with a school-aged child, they may not have the ability or know how to best support their child in school.

Problem Statement 2: Pre- K student enrollment is steadily growing due to district growth. **Root Cause**: Growth is due to Seguin ECC being the overflow campus for Tamarron, Frost and Austin Elementary. Surrounding zoned neighborhood has no room for developing.

Goal 3: By May 2024 instructional practices will increase from Proficient to Accomplished as measured by T-TESS (appraisal analysis) for 80% of all teachers.

Performance Objective 2: Title I, State Compensatory Education, and Bilingual Funds will be used for activities, instructional resources, supplies, reading materials, personnel and staff development.

Evaluation Data Sources: CLI data, Pre-K Checklist and report cards will show rates of 90% mastery of the instructional objectives in the Pre-K Guidelines.

Strategy 1 Details	For	mative Revi	ews
Strategy 1: Utilize campus/district personnel to support student instruction and professional development.		Formative	
Strategy's Expected Result/Impact: CLI data and report cards will reflect 90% mastery of the instructional objectives in the Pre-K Guidelines.	Nov	Feb	June
Staff Responsible for Monitoring: EB Specialist Instructional Coach Teachers Administrator	85%	85%	
ESF Levers: Lever 5: Effective Instruction			
Problem Statements: Student Learning 1 - School Processes & Programs 2			
Strategy 2 Details	For	mative Revi	ews
Strategy 2: Purchase technology, awards, safety supplies, misc. supplies, materials and use to supplement personnel salaries to improve and		Formative	
sustain student instruction and safety.	Nov	Feb	June
Strategy's Expected Result/Impact: Maintain and support effective student practices and student safety. Staff Responsible for Monitoring: Teachers Administrator	85%	90%	
ESF Levers:			
Lever 5: Effective Instruction			
Problem Statements: Student Learning 2 - School Processes & Programs 1			
Funding Sources: Supplies and Materials - 199 PIC 30 State SCE Title I-A, Schoolwide Activit - \$4,224			

Strategy 3 Details	For	mative Rev	iews
Strategy 3: Purchase reading materials and supplies for ESL and Bilingual students for classroom instruction.		Formative	
 Strategy's Expected Result/Impact: CLI data and report cards will show rates of each objective at 90% mastery. Staff Responsible for Monitoring: Teachers EB Specialist Administrator TEA Priorities: Build a foundation of reading and math ESF Levers: Lever 5: Effective Instruction Problem Statements: Student Learning 2 - School Processes & Programs 1 	Nov 85%	Feb	June
Strategy 4 Details	For	mative Rev	iews
Strategy 4: Implement Balanced Literacy framework to streamline instructional time to include Read-Aloud, Shared Reading, Guided Reading and Writing. Strategy's Expected Result/Impact: Well balanced teaching approach	Nov	Formative Feb	June
Differentiation opportunities Staff Responsible for Monitoring: EB Specialist Instructional Coach Teachers	85%	90%	
TEA Priorities: Build a foundation of reading and math - ESF Levers: Lever 5: Effective Instruction Problem Statements: Student Learning 1 - School Processes & Programs 2			

Strategy 5 Details	For	mative Revi	ews
Strategy 5: Research based staff development opportunities will be provided to ensure staff members are highly qualified and are able to meet		Formative	
needs of all students.		Feb	June
Strategy's Expected Result/Impact: Summative-Teachers will share strategies learned at staff development during PLC's and team planning. Principal will monitor strategies on lesson plans and classroom instruction.	80%	90%	
Staff Responsible for Monitoring: EB Specialist Instructional Coach			
Administrator			
TEA Priorities: Build a foundation of reading and math			
Problem Statements: Demographics 1 - Student Learning 1, 3 - School Processes & Programs 2, 3 - Perceptions 2			
Strategy 6 Details	For	mative Revi	ews
Strategy 6: EB Specialist and Instructional Coach will provide coaching and instructional activities for teachers to help support At-Risk		Formative	
students.	Nov	Feb	June
Strategy's Expected Result/Impact: Facilitation in providing differentiated small group instruction.			
Staff Responsible for Monitoring: EB Specialist	85%	90%	
Instructional Coach Teachers			
reachers			
Title I:			
2.6			
- ESF Levers:			
Lever 5: Effective Instruction			
Problem Statements: Student Learning 2 - School Processes & Programs 1			
\sim No Progress \sim Accomplished \rightarrow Continue/Modify X Discontinu	٩		
	C C		

Performance Objective 2 Problem Statements:

Demographics			
Problem Statement 1 : Pre- K student enrollment is steadily growing due to district Frost and Austin Elementary. Surrounding zoned neighborhood has no room for dev		w campus for Tamarron,	
Student Learning			
Problem Statement 1: When students arrive at school their skill levels are unknown in the following CLI objectives that related to the established state Pre-K Guidelines: Social- Emotional, Physical, Cognitive, Language, Math and English Language Acquisition. Root Cause : First time enrolling in school with varied background experiences.			
Seguin Early Childhood Center Generated by Plan4Learning.com	36 of 55	Campus #117 April 5, 2024 12:10 PM	

Student Learning

Problem Statement 2: Some students need additional support and/or instruction in appropriate behaviors for a public school academic environment. **Root Cause**: Young children entering school for the first time may not have a fully developed behavioral skill set appropriate to a school or classroom environment. Emotional maturity is still developing.

Problem Statement 3: Pre- K student enrollment is steadily growing due to district growth. **Root Cause**: Growth is due to Seguin ECC being the overflow campus for Tamarron, Frost and Austin Elementary. Surrounding zoned neighborhood has no room for developing.

School Processes & Programs

Problem Statement 1: Some students need additional support and/or instruction in appropriate behaviors for a public school academic environment. **Root Cause**: Young children entering school for the first time may not have a fully developed behavioral skill set appropriate to a school or classroom environment. Emotional maturity is still developing.

Problem Statement 2: When students arrive at school their skill levels are unknown in the following CLI objectives that related to the established state Pre-K Guidelines: Social-Emotional, Physical, Cognitive, Language, Math and English Language Acquisition. **Root Cause**: First time enrolling in school with varied background experiences.

Problem Statement 3: Pre- K student enrollment is steadily growing due to district growth. **Root Cause**: Growth is due to Seguin ECC being the overflow campus for Tamarron, Frost and Austin Elementary. Surrounding zoned neighborhood has no room for developing.

Perceptions

Goal 4: By May 2024 Seguin Families will attend 2 out of 6 Family Engagement Sessions.

Performance Objective 1: Systems will be in place to coordinate and communicate parent engagement activities.

Evaluation Data Sources: 95% of parents will respond strongly agree/agree on the K-12 Parent Survey that they are kept informed of events and activities on campus. Parent Engagement Session Sign in sheets Facebook postings Skylert campus messages to parents Newsletters

For	mative Revi	iews
	Formative	
Nov	Feb	June
95%	0.0%	
05%	50%	
For	mativa Davi	ows
		lews
NI	1	T
NOV	red	June
100%	100%	100%
	For Nov	Nov Feb 85% 90% 90% 90% Formative Revi Nov Feb

Strategy 3 Details	For	mative Revi	ews	
Strategy 3: Schedule parent conferences at the end of the 1st 9-weeks, and individual conferences anytime throughout the year to review report cards, individual student achievement, and/or behavior, Parent/Student/Teacher Compact/PFE Policy and any other topic.		Formative Nov Feb Ju		
 Strategy's Expected Result/Impact: Increase relational capacity 100% of parents will respond strongly agree/agree on the Climate Parent Survey that they are kept informed of their child's progress. Staff Responsible for Monitoring: Teachers EB Specialist Instructional Coach Counselor Family Support Specialist Administrator Title I:	100%	100%	100%	
 4.1 - ESF Levers: Lever 3: Positive School Culture Problem Statements: Demographics 2 - Student Learning 2 - School Processes & Programs 1 - Perceptions 1 				
Strategy 4 Details	For	mative Revi	ews	
Strategy 4: Plan Monthly Family Engagement workshops for parents.	Formative			
Strategy's Expected Result/Impact: 96% of students will make satisfactory progress in Math, Science, Language Arts, Writing and Social Studies.	Nov	Feb	June	
Staff Responsible for Monitoring: Teachers EB Specialist Instructional Coach Project Learn Librarian Counselor Administrator	60%	90%		
Title I: 4.2 • TEA Priorities: Build a foundation of reading and math • ESF Levers: Lever 3: Positive School Culture Problem Statements: Demographics 2 - Perceptions 1				

Strategy 5 Details	For	mative Revi	ews	
rategy 5: CLI Resources will be provided to parents.		Formative		
Strategy's Expected Result/Impact: Additional parent support to help their child at home.	Nov	Feb	June	
Staff Responsible for Monitoring: Teachers				
EB Specialist Instructional Coach	65%	90%		
Administrator				
Problem Statements: Demographics 2 - Perceptions 1				
Strategy 6 Details	For	mative Revi	ews	
Strategy 6: Ongoing communication will be provided through social media platforms, campus web page, newsletters, communication apps,		Formative		
and Skylert.	Nov	Feb	June	
Strategy's Expected Result/Impact: 95% of parents will respond strongly agree/agree on the K-12 Parent Survey that they are kept informed of events and activities on campus.				
Staff Responsible for Monitoring: Counselor	70%	90%		
Librarian				
Teachers				
Administrator				
ESF Levers:				
Lever 3: Positive School Culture				
Problem Statements: Demographics 2 - Perceptions 1				
Strategy 7 Details	For	mative Revi	ews	
Strategy 7: Provide Title I Informational meetings.	Formative			
Strategy's Expected Result/Impact: Increase parental involvement.	Nov	Feb	June	
Staff Responsible for Monitoring: Administrator				
Counselor ED Specialist	50%	90%		
EB Specialist Instructional Coach				
ESF Levers:				
Lever 3: Positive School Culture				
Problem Statements: Demographics 2 - Perceptions 1				

Strategy 8 Details		Formative Reviews		
trategy 8: Instructional Coach and Clerk will coordinate and facilitate Seguin's Volunteer Program.		Formative		
Strategy's Expected Result/Impact: Increase volunteer participation.		Feb	June	
Staff Responsible for Monitoring: Librarian	Nov	100		
Clerk	FOX	OFW		
Teachers	50%	85%		
Counselor				
EB Specialist				
Instructional Coach				
Administrator				
ESF Levers:				
Lever 3: Positive School Culture				
Problem Statements: Demographics 2 - Perceptions 1				
Strategy 9 Details trategy 9: Nurse will provide Health Parent Cafe sessions and Nutrition Classes once every nine weeks.		Formative Reviews Formative		
Strategy's Expected Result/Impact: Increase parental involvement and knowledge.	Nov	Feb	June	
Staff Responsible for Monitoring: Nurse			June	
Instructional Coach	N/A	N/A		
Administrator				
ESF Levers:				
Lever 3: Positive School Culture				
Problem Statements: Demographics 2 - Perceptions 1				
\sim No Progress \sim Accomplished \rightarrow Continue/Modify $>$	Discontinue			
	•			

Performance Objective 1 Problem Statements:

Demographics

Problem Statement 1: Pre- K student enrollment is steadily growing due to district growth. **Root Cause**: Growth is due to Seguin ECC being the overflow campus for Tamarron, Frost and Austin Elementary. Surrounding zoned neighborhood has no room for developing.

Problem Statement 2: Parental support is low. Root Cause: Since this may be the parents first time with a school-aged child, they may not have the ability or know how to best support their child in school.

Student Learning

Problem Statement 2: Some students need additional support and/or instruction in appropriate behaviors for a public school academic environment. **Root Cause**: Young children entering school for the first time may not have a fully developed behavioral skill set appropriate to a school or classroom environment. Emotional maturity is still developing.

Problem Statement 3: Pre- K student enrollment is steadily growing due to district growth. **Root Cause**: Growth is due to Seguin ECC being the overflow campus for Tamarron, Frost and Austin Elementary. Surrounding zoned neighborhood has no room for developing.

School Processes & Programs

Problem Statement 1: Some students need additional support and/or instruction in appropriate behaviors for a public school academic environment. **Root Cause**: Young children entering school for the first time may not have a fully developed behavioral skill set appropriate to a school or classroom environment. Emotional maturity is still developing.

Problem Statement 3: Pre- K student enrollment is steadily growing due to district growth. **Root Cause**: Growth is due to Seguin ECC being the overflow campus for Tamarron, Frost and Austin Elementary. Surrounding zoned neighborhood has no room for developing.

Perceptions

Problem Statement 1: Parental support is low. Root Cause: Since this may be the parents first time with a school-aged child, they may not have the ability or know how to best support their child in school.

Goal 5: By May 2024 Seguin ECC will ensure a safe and positive environment as evidenced in EOY Survey at least 90% of families will indicate their child is safe at school.

Performance Objective 1: Limit office referrals to no more than 40 by May 2024 through the implementation of social emotional programs to provide procedures and processes that create and maintain a safe and orderly environment.

Evaluation Data Sources: Skyward Office Referrals Surveys RTI documentation

Strategy 1 Details	For	mative Revi	ews	
Strategy 1: Implement Conscious Discipline, Character Counts, PBIS, and Dan St. Romain as part of our school-wide discipline plan to help		Formative		
 students learn self regulation. Strategy's Expected Result/Impact: Decrease in office referrals and behavior interventions. Staff Responsible for Monitoring: Administrator EB Specialist Instructional Coach Counselor Teachers 	Nov 75%	Feb	June	
TEA Priorities: Recruit, support, retain teachers and principals - ESF Levers: Lever 3: Positive School Culture Problem Statements: Student Learning 2 - School Processes & Programs 1				

Strategy 2 Details	For	mative Revi	iews	
Strategy 2: Provide lessons, resources (books/puppets/calming room) for teachers to help students learn self-regulation skills and character		Formative		
aits.	Nov	Feb	June	
Strategy's Expected Result/Impact: Decrease in office referrals and counselor referrals for anger and emotion control.				
Staff Responsible for Monitoring: Teachers	CON	OF		
Instructional Coach	60%	85%		
Counselor				
Administrator				
TEA Priorities:				
Recruit, support, retain teachers and principals				
- ESF Levers:				
Lever 3: Positive School Culture				
Problem Statements: Demographics 2 - Student Learning 2 - School Processes & Programs 1 - Perceptions 1				
	E			
Strategy 3 Details	For	mative Revi	lews	
trategy 3: Monitor Crisis Management Plan. Conduct monthly safety drills and daily door sweeps. Provide emergency kits to utilize as eeded.	N	Formative	T	
Strategy's Expected Result/Impact: Safe and positive school environment.	Nov	Feb	June	
Staff Responsible for Monitoring: Administrator				
Staff	50%	85%		
Staff				
TEA Priorities:				
Recruit, support, retain teachers and principals				
-				
Problem Statements: Demographics 1 - Student Learning 2, 3 - School Processes & Programs 1, 3 - Perceptions 2				
Froben Statements. Demographies 1 - Student Learning 2, 5 - School Frocesses & Frograms 1, 5 - Fereptions 2				
💿 No Progress 🛛 👓 Accomplished 🚽 Continue/Modify 💦 🗙 Discontin	ue			

Performance Objective 1 Problem Statements:

Demographics

Problem Statement 1: Pre- K student enrollment is steadily growing due to district growth. **Root Cause**: Growth is due to Seguin ECC being the overflow campus for Tamarron, Frost and Austin Elementary. Surrounding zoned neighborhood has no room for developing.

Problem Statement 2: Parental support is low. Root Cause: Since this may be the parents first time with a school-aged child, they may not have the ability or know how to best support their child in school.

Student Learning

Problem Statement 2: Some students need additional support and/or instruction in appropriate behaviors for a public school academic environment. **Root Cause**: Young children entering school for the first time may not have a fully developed behavioral skill set appropriate to a school or classroom environment. Emotional maturity is still developing.

Problem Statement 3: Pre- K student enrollment is steadily growing due to district growth. **Root Cause**: Growth is due to Seguin ECC being the overflow campus for Tamarron, Frost and Austin Elementary. Surrounding zoned neighborhood has no room for developing.

School Processes & Programs

Problem Statement 1: Some students need additional support and/or instruction in appropriate behaviors for a public school academic environment. **Root Cause**: Young children entering school for the first time may not have a fully developed behavioral skill set appropriate to a school or classroom environment. Emotional maturity is still developing.

Problem Statement 3: Pre- K student enrollment is steadily growing due to district growth. **Root Cause**: Growth is due to Seguin ECC being the overflow campus for Tamarron, Frost and Austin Elementary. Surrounding zoned neighborhood has no room for developing.

Perceptions

Problem Statement 1: Parental support is low. Root Cause: Since this may be the parents first time with a school-aged child, they may not have the ability or know how to best support their child in school.

Goal 5: By May 2024 Seguin ECC will ensure a safe and positive environment as evidenced in EOY Survey at least 90% of families will indicate their child is safe at school.

Performance Objective 2: Provide programs and structures to address and improve student behavior and safety, including bullying awareness.

Evaluation Data Sources: Discipline referrals Progress Reports/Report Cards

Strategy 1 Details	For	mative Revi	ews
Strategy 1: Implement Positive Behavior Interventions and Supports.		Formative	
Rules and expectations posted in classrooms and all common areas including the hallways leading to the playground.	Nov	Feb	June
Strategy's Expected Result/Impact: Maintain 25 or less discipline referrals by the end of May 2024.			
Staff Responsible for Monitoring: Counselor	65%	85%	
Teachers	65%	05%	
Administrator			
ESF Levers:			
Lever 3: Positive School Culture			
Problem Statements: Demographics 2 - Student Learning 2 - School Processes & Programs 1 - Perceptions 1			
Strategy 2 Details	For	mative Revi	ews
Strategy 2: Integrate drug awareness activities during Red Ribbon Week.		Formative	
Strategy's Expected Result/Impact: Drug Awareness	Nov	Feb	June
Positive Campus Culture			
Staff Responsible for Monitoring: Counselor	25%	80%	
Teachers	2070	U UN	
Administrator			
Problem Statements: Demographics 1 - Student Learning 1, 3 - School Processes & Programs 2, 3 - Perceptions 2			

Strategy 3 Details	For	mative Revi	ews
Strategy 3: Bullying prevention training for teachers to promote safety and protect against violence and bullying. Utilize Character Counts,		Formative	
The Great Kindness Challenge, and Conscious Discipline. Strategy's Expected Result/Impact: Maintain 25 or less discipline referrals. Positive Campus Culture Staff Responsible for Monitoring: Counselor Teachers Administrator	Nov 55%	Feb	June
 TEA Priorities: Recruit, support, retain teachers and principals - ESF Levers: Lever 3: Positive School Culture Problem Statements: Demographics 1, 2 - Student Learning 3 - School Processes & Programs 3 - Perceptions 1, 2 			
Strategy 4 Details	For	mative Revi	ews
 Strategy 4: Incorporate social emotional learning through shared reading using "My Self" Social Emotional Kits. Strategy's Expected Result/Impact: Decrease in discipline referrals Classroom management improvement evidenced in walkthroughs and objectives. Staff Responsible for Monitoring: Teachers Problem Statements: Student Learning 1, 2 - School Processes & Programs 1, 2 	Nov 70%	Formative Feb	June
Strategy 5 Details	For	mative Revi	ews
 Strategy 5: Utilize calming room to support students struggling with self regulation and social emotional development. Strategy's Expected Result/Impact: Maintain 25 or less discipline referrals. Improvement of student mental health Staff Responsible for Monitoring: Counselor Family Support Specialist Teachers Administrator TEA Priorities: Recruit, support, retain teachers and principals Problem Statements: Demographics 2 - Student Learning 2 - School Processes & Programs 1 - Perceptions 1 	Nov 60%	Formative Feb	June
No Progress Accomplished -> Continue/Modify X Discontinu	e		

Demographics

Problem Statement 1: Pre- K student enrollment is steadily growing due to district growth. **Root Cause**: Growth is due to Seguin ECC being the overflow campus for Tamarron, Frost and Austin Elementary. Surrounding zoned neighborhood has no room for developing.

Problem Statement 2: Parental support is low. Root Cause: Since this may be the parents first time with a school-aged child, they may not have the ability or know how to best support their child in school.

Student Learning

Problem Statement 1: When students arrive at school their skill levels are unknown in the following CLI objectives that related to the established state Pre-K Guidelines: Social-Emotional, Physical, Cognitive, Language, Math and English Language Acquisition. **Root Cause**: First time enrolling in school with varied background experiences.

Problem Statement 2: Some students need additional support and/or instruction in appropriate behaviors for a public school academic environment. **Root Cause**: Young children entering school for the first time may not have a fully developed behavioral skill set appropriate to a school or classroom environment. Emotional maturity is still developing.

Problem Statement 3: Pre- K student enrollment is steadily growing due to district growth. Root Cause: Growth is due to Seguin ECC being the overflow campus for Tamarron, Frost and Austin Elementary. Surrounding zoned neighborhood has no room for developing.

School Processes & Programs

Problem Statement 1: Some students need additional support and/or instruction in appropriate behaviors for a public school academic environment. **Root Cause**: Young children entering school for the first time may not have a fully developed behavioral skill set appropriate to a school or classroom environment. Emotional maturity is still developing.

Problem Statement 2: When students arrive at school their skill levels are unknown in the following CLI objectives that related to the established state Pre-K Guidelines: Social-Emotional, Physical, Cognitive, Language, Math and English Language Acquisition. **Root Cause**: First time enrolling in school with varied background experiences.

Problem Statement 3: Pre- K student enrollment is steadily growing due to district growth. **Root Cause**: Growth is due to Seguin ECC being the overflow campus for Tamarron, Frost and Austin Elementary. Surrounding zoned neighborhood has no room for developing.

Perceptions

Problem Statement 1: Parental support is low. Root Cause: Since this may be the parents first time with a school-aged child, they may not have the ability or know how to best support their child in school.

Goal 5: By May 2024 Seguin ECC will ensure a safe and positive environment as evidenced in EOY Survey at least 90% of families will indicate their child is safe at school.

Performance Objective 3: To provide a safe and organized transition from Pre-K to Kindergarten.

HB3 Goal

Evaluation Data Sources: Teacher and parent surveys

Strategy 1 Details	For	mative Revi	ews	
Strategy 1: Provide a transition orientation visit for Pre-K students to visit their receiving elementary campus by May 2024.		Formative		
Strategy's Expected Result/Impact: Transition visit attendance and parent surveys.	Nov	Feb	June	
Staff Responsible for Monitoring: Administrator	N/A			
Counselor	IN/A	55%		
Teachers		55%		
Administrative Assistant				
Problem Statements: Demographics 2 - Student Learning 2 - School Processes & Programs 1 - Perceptions 1				
Strategy 2 Details	For	mative Revi	ews	
Strategy 2: Pre-K to Kindergarten Moving On Ceremony- To celebrate our students' transition to Kindergarten. Provide an opportunity for	Formative			
parents to share in the transition celebration with their child.		Feb	June	
Strategy's Expected Result/Impact: Parent attendance (sign in sheets) parent surveys	N/A			
Staff Responsible for Monitoring: Administrator		50%		
Teachers Counselor				
Librarian				
Staff members				
ESF Levers:				
Lever 3: Positive School Culture				
Problem Statements: Demographics 2 - Perceptions 1				
\sim No Progress \sim Accomplished \rightarrow Continue/Modify \times Discontinu	e			
	C			

Performance Objective 3 Problem Statements:

Demographics

Problem Statement 2: Parental support is low. Root Cause: Since this may be the parents first time with a school-aged child, they may not have the ability or know how to best support their child in school.

Student Learning

Problem Statement 2: Some students need additional support and/or instruction in appropriate behaviors for a public school academic environment. **Root Cause**: Young children entering school for the first time may not have a fully developed behavioral skill set appropriate to a school or classroom environment. Emotional maturity is still developing.

School Processes & Programs

Problem Statement 1: Some students need additional support and/or instruction in appropriate behaviors for a public school academic environment. **Root Cause**: Young children entering school for the first time may not have a fully developed behavioral skill set appropriate to a school or classroom environment. Emotional maturity is still developing.

Perceptions

Problem Statement 1: Parental support is low. Root Cause: Since this may be the parents first time with a school-aged child, they may not have the ability or know how to best support their child in school.

State Compensatory

Budget for Seguin Early Childhood Center

Total SCE Funds: \$4,026.00 **Total FTEs Funded by SCE:** 5 **Brief Description of SCE Services and/or Programs**

SCE funds will be utilized for Smart Start (Waterford) to enhance student readiness for KG. (No Title 1 Funds available to purchase software.)

Personnel for Seguin Early Childhood Center

Name	Position	FTE
Ashley Fyke	ESL Teacher	1
Bridget Helmcamp	ESL Teacher	1
Elizabeth Tinajero	Pre-K Teacher	1
Jordan Jones	Pre-K Aide	1
Maritsa Cruz	PreK Aide	1

Title I

2.2: Regular monitoring and revision

Will be monitored and revised during our January and April Site base meeting.

2.3: Available to parents and community in an understandable format and language

It is posted on our LCISD School Web page.

We have a binder in the front office as well for parents to look through it.

Campus Improvement Committee

Committee Role	Name	Position
Administrator	Mary Ellen Rocha	Administrator
Non-classroom Professional	Anessa Freeman	Counselor
Classroom Teacher	Alma Garcia	Bilingual Teacher
Classroom Teacher	Teresa Bradley	ESL Teacher
District-level Professional	Karen Mumphord	Pre-K Director
Classroom Teacher	Shattoiia Middleton	Classroom Teacher

Site-Based Decision Making Committee

Committee Role	Name	Position
Non-classroom Professional	Anessa Freeman	counselor
Administrator	Mary Ellen Rocha	Administrator
Paraprofessional	Memry Gilmore	Paraprofessional
Classroom Teacher	Braulio Linares	Bilingual Classroom Teacher
Non-classroom Professional	Lourdes Powell	EB Specialist
Classroom Teacher	Cynthia Jordan	Classroom Teacher
Classroom Teacher	Blanca Tamez	ECSE Teacher
Non-classroom Professional	Stacy Perez	Instructional Specialist
Parent	Jicela Faz	parent
Parent	Maria Salazar	Parent
Parent	Maria Watson	Parent
Parent	Ayesha Aziz	parent
Parent	Pamela Moreno	parent

Campus Funding Summary

			211 Title I, Part A		
Goal	Objective	Strategy	Resources Needed	Account Code	Amount
1	2	7	Librarian		\$71,750.00
Sub-Total					I \$71,750.00
Budgeted Fund Source Amount					t \$71,750.00
+/- Difference					e \$0.00
			199 PIC 30 State SCE Title I-A, Schoolwide Activit		
Goal	Objective	Strategy	Resources Needed	Account Code	Amount
1	2	7	Pre-K Personnel		\$1,490,064.54
3	2	2	Supplies and Materials		\$4,224.00
				Sub-Total	\$1,494,288.54
Budgeted Fund Source Amount					\$1,494,288.54
+/- Difference					\$0.00
			199 PIC 25 State Bilingual/ESL		
Goal	Objective	Strategy	Resources Needed	Account Code	Amount
1	4	3	Literacy and Work station Materials		\$4,224.00
Sub-Total					\$4,224.00
Budgeted Fund Source Amount					\$4,224.00
+/- Difference					\$0.00
Grand Total Budgeted Grand Total Spent					\$1,570,262.54
					\$1,570,262.54
				+/- Difference	\$0.00