

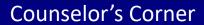
The Weekly Spark

Leaman Junior High School

Mike Semmler, Principal

January 9, 2021

Issue 15



8th Graders!!

<u>FINAL DAY TO SUBMIT</u> ENDORESMENTS – Jan 12th

> See the attached Flyer Contact Ms. Session with any questions! 8th grade ONLY

Notices & Information

Interested in Chess Club?
See Coach Walters for info twalters@lcisd.org

Reminders

January 12

8th Grade Endorsement Deadline

January 18

Student/Staff Holiday

January 25

Learning Commitment Form Opens

February 5th

Learning Commitment Form Closes

February 19


End of 4th six Weeks Early Dismissal 12:15p

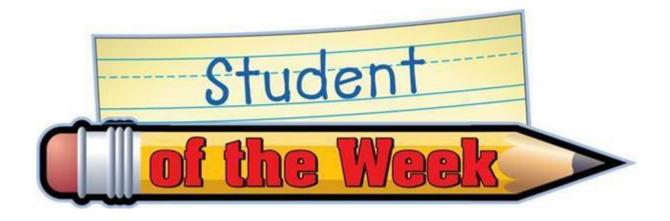
Athletics

Basketball Tryouts
Boys & Girls Schedules
Will be posted on the Leaman Athletics website

Leaman Athletics - www.lcisd.org/campuses/leamanjh/athletics

New Information This Week







Ian Nkwelle-Njume Nominated by: Mr. Johnson





Brian Hooven Nominated by: Ms. Del Pinto



Endorsement Selection for 8th graders

All 8th graders who have not chosen a high school endorsement must do so by **January 12th.** The Endorsement and Pathway must be chosen by this date in order for students to have correct information on their high school career plan.

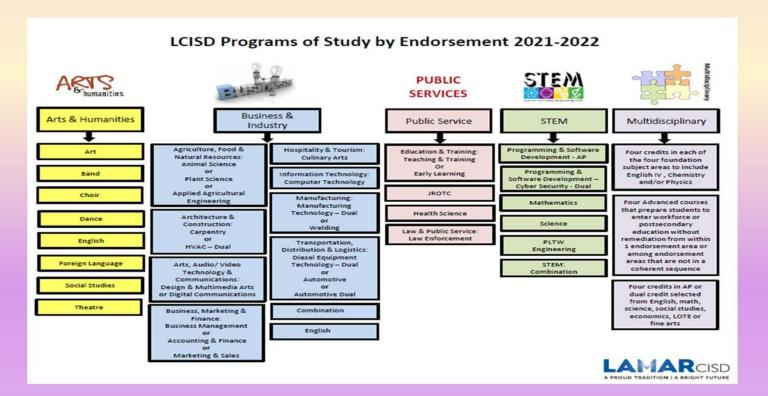
You must email your 8th grade counselor, Latoya Session (lsession@lcisd.org) with your chosen endorsement and the s pecific pathway, for example, Public Service—Health Science.

FOR MORE INFORMATION ABOUT

ENDORSEMENTS, PATHWAYS, HIGH SCHOOL,

AND MORE, PLEASE CLICK

https://www.lcisd.org/students-parents/lcisd-endorsement-pathways





TEA Interim

- •Math, Reading, Science (8th only), and Social Studies (8th only) will be giving TEA Interim Assessments this spring starting in February.
 - Face to face students will test during the class period
 - Virtual students will test at home
 - Dates TBA by your student's teachers (check <u>Canvas</u> calendars)
 - •The Math and Reading Assessments are two parts, and may take up to two days
- **Assessments** These assessments benchmark student progress at key points in the year.
 - •These assessments must be done on a laptop or desktop computer <u>phones or iPads</u> <u>cannot be used</u>.
 - •Students will access the TEA Interim Assessment App through Classlink.
 - •Log in information for each assessment can be found on <u>Skyward Family Access</u> using these <u>directions</u>.
 - Directions for accessing the Interim Assessment App in Classlink can be found <u>HERE</u> or in your teacher's <u>Canvas</u> course.
 - Algebra students will take the Algebra Interim Assessment
 - •7th Grade PAP Math Students will take the 8th Math Interim Assessment
 - For more information about testing in LCISD visit the <u>Students & Parents</u> site.


Progress Monitoring Assessments

- •Students will take LCISD Progress Monitoring Assessments (PMAs) throughout the year
 - Jan. 7th/8th Science & March 7th/8th ELAR Revising & Editing
 - Face to face students will test during the class period
 - Virtual students will test at home through Eduphoria Aware Online found in <u>Classlink</u>
 - Dates TBA by your student's teachers (check <u>Canvas</u> calendars for each course)
 - These are best when completed in one sitting.
- PMAs will gauge student progress on standards covered by that point in the year.
- Must be done on a laptop, desktop computer, or iPad (no phones).
- •Students will access the Eduphoria Aware App through <u>Classlink</u>.
 - Log in is the same as Classlink without student initials
 - Ex. Classlink log in: ao123456 Eduphoria log in: 123456
 - The password is the same used for Classlink
 - Student directions can be found <u>HERE</u>.
- For more information about testing in LCISD visit the Students & Parents site.



WINNER WILL GET A FREE T-SHIRT AND THEIR DESIGN WILL BE FEATURED ON A SHIRT!

Student name: _____ Grade: ___



Please sketch your T-shirt concept above.

Winning design will be transformed into a screen-printable design, with input from the winning artist. All entries must be turned in by January 20!



The Counselor's Corner



What does Fairness mean?

- · Play by the rules
- Take turns and share
- Be open-minded; listen to others
- Don't take advantage of others
- Don't blame others carelessly
- Treat all people fairly

TIPS for Students:



Treat others fairly regardless of yourdifferences.

Character Building at Home:

How Parents Can Promote Fairness:

- Create a family environment that provides opportunities for each family member to express participates in decisions.
- Embrace the uniqueness of each family member, avoiding comparisons with siblings and friends.
- Clearly state and consistently apply rules and procedures.
- Teach open-minded as well as consistency.
- Talk frequently about fairness and fair play.
- Treat others, both inside and outside the family, equitably.

Affirmations

Practice affirmations daily! Please encourage your students to say positive affirmations everyday! Examples: I am Smart, I am Kind, I am Awesome............

7th and 8th Grade Counselors

Anita Oliphant-7th Grade

Contact information: Anita.oliphant@lcisd.org 832-223-5209 Office Hours M-F 7:15-3:15

Latoya Session— 8th Grade
Contact information: lsession@lcisd.org
832-223-5269
Office Hours M-F 8:15-4:00

Dean Leaman Junior High School



Who is going the extra mile for you?

- Think for a moment about the amazing staff at Leaman. Who is working hard for students? Nominate a teacher or staff member that you would like to recognize for their hard work in the <u>Be the One survey</u>. If you agree, we will post the shout out on Facebook to share what a great a place Leaman is. You can fill this survey out for as many staff members as you'd like.
- Each Monday the results will be gathered. They will then be shared with staff members during Tuesday department meetings or Wednesday staff meetings.

◆Thanks for sharing the love ◆

Texas Education Agency 2019-20 School Report Card DEAN LEAMAN J H SCHOOL (079901045)

Accountability Rating

School Information

All Districts and Schools Were Not Rated in 2020 Due to COVID-19

District Name: LAMAR CISD Campus Type: Middle School Total Students: 1,333 Grade Span: 06 - 08

Not Rated Given the impact of COVID-19, all districts and schools received a label of Not Rated: Declared State of Disaster for their 2020 accountability ratings. For more information about this campus, see https://TXSchools.gov or the TexasAcademic Performance Report at https://rptsyr1.tea.texas.gov/perfreport/tapr/2020/index.html

Distinction Designations

Click here to read the official announcement.

Distinction designations were not awarded in 2020.

School and Student Information

This section provides demographic information about DEAN LEAMAN J H SCHOOL, including attendance rates; enrollment percentages for various student groups; student mobility rates; and class size averages at the campus, district, and state level, where applicable.

	Campus	District	State	82 30	Campus	District	State
Attendance Rate (2018-19)	97.0%	95.4%	95.4%	Class Size Averages by Gra	de or Subie	ct	
Enrollment by Race/Ethnicity African American	17.5%	19.8%	12.6%	Elementary Grade 6	19.9	19.8	20.4
Hispanic White	25.5% 44.7%	42.9% 26.9%	52.8% 27.0%	Secondary	10.5	10.0	20.7
American Indian Asian	0.3% 8.0%	0.3% 6.9%	0.4% 4.6%	English/Language Arts Foreign Languages	20.6 21.0	19.3 22.5	16.4 18.7
Pacific Islander	0.2%	0.2%	0.2%	Mathematics Science	21.3 24.7	20.5 21.5	17.8 18.8
Two or More Races Enrollment by Student Group	3.9%	3.0%	2.5%	Social Studies	22.8	21.6	19.3
Economically Disadvantaged	20.8%	45.6%	60.2%				
Special Education	10.3%	12.8%	10.7%				
English Learners	7.8%	15.0%	20.3%				
Mobility Rate (2018-19)	7.4%	13.2%	15.3%				

School Financial Information (2018-19)

Various financial indicators based on actual data from the prior year are reported for the campus, district, and state. For more information, see http://tea.texas.gov/financialstandardreports/.

N. 1964 T. 1964	Campus	District	State	Campus	District	State
Instructional Staff Percent	n/a	67.4%	64.6%	Expenditures per Student		1,-20,173
Instructional Expenditure Ratio	n/a 6	66.7%	62.8%	Total Operating Expenditures \$6,918 Instruction \$4,935	\$9,686 \$5,910	
				Instructional Leadership \$39	\$86	\$162
				School Leadership \$543	\$530	\$589

Texas Education Agency 2019-20 School Report Card DEAN LEAMAN J H SCHOOL (079901045)

STAAR Outcomes

This section provides STAAR performance and Academic Growth outcomes. Academic Growth measures whether students are maintaining performance or improving from year to year. Please note that due to the cancellation of spring 2020 State of Texas Assessments of Academic Readiness (STAAR) due to the COVID-19 pandemic, the performance of this year's report is not updated.

		State	District	Campus	African American	Hispanic	White	American Indian	Asian	Pacific Islander	Two or More Races	Econ Disadv
STAARPerform	nance R											
All Subjects	2019	78%	85%	90%	89%	86%	91%	92%	96%		93%	84%
	2018	77%	84%	91%	85%	89%	93%	67%	97%		92%	84%
ELA/Reading	2019	75%	83%	90%	90%	84%	91%		94%		92%	82%
	2018	74%	82%	90%	83%	89%	93%	*	95%	12	97%	83%
Mathematics	2019	82%	88%	93%	92%	91%	93%	*	98%		97%	89%
	2018	81%	87%	94%	90%	94%	94%		99%		97%	88%
Writing	2019	68%	77%	85%	86%	83%	83%		93%		100%	85%
10010709	2018	66%	74%	88%	86%	80%	90%	*	96%		89%	78%
Science	2019	81%	87%	90%	84%	84%	94%	*	100%	100	90%	81%
	2018	80%	86%	93%	87%	90%	96%		100%		78%	88%
Social Studies	2019	81%	85%	87%	84%	80%	90%		97%		80%	78%
	2018	78%	84%	86%	74%	85%	91%	*	92%	,	78%	74%
STAARPerform	nance R	ates at Me	ets Grade	e Level or A	Above (All G	rades Test	ed)					
All Subjects	2019	50%	60%	66%	57%	58%	70%	77%	82%		65%	53%
	2018	48%	58%	68%	57%	60%	73%	58%	81%	72	80%	53%
ELA/Reading	2019	48%	58%	65%	58%	57%	69%	*	79%		62%	51%
LEWICOGGING	2018	46%	56%	67%	57%	61%	71%		82%	-	79%	51%
Mathematics	2019	52%	64%	70%	59%	63%	74%	*	86%		68%	57%
The for head of	2018	50%	61%	73%	65%	65%	76%	*	91%		86%	61%
Writing	2019	38%	48%	64%	55%	62%	64%	*	83%		73%	58%
····iang	2018	41%	51%	68%	57%	57%	73%	*	75%	102	89%	52%
Science	2019	54%	64%	65%	53%	53%	71%		84%		70%	46%
	2018	51%	61%	66%	40%	60%	78%		67%		67%	49%
Social Studies	2019	55%	63%	59%	52%	48%	65%	*	71%		50%	47%
	2018	53%	62%	57%	46%	45%	65%		64%	100	67%	40%
STAARPerform	nance D	atec at Ma	etere Cra	de Level (All Grades T	acted)						
All Subjects	2019	24%	32%	37%	32%	30%	40%	54%	50%		41%	26%
Air Gubjects	2018	22%	29%	37%	24%	29%	42%	25%	51%	102	49%	26%
ELA/Reading	2019	21%	29%	41%	37%	34%	44%	¥	54%		43%	30%
LD vircularing	2018	19%	27%	42%	29%	33%	47%		53%	-	59%	26%
Mathematics	2019	26%	36%	35%	28%	27%	38%		52%		38%	23%
IVIDE ICITICUOS	2018	24%	32%	38%	25%	33%	40%		60%	22	45%	26%
Writing	2019	14%	21%	36%	28%	32%	34%		63%		55%	18%
· · · · · · · · · · · · · · · · · · ·	2018	13%	18%	25%	16%	18%	31%	*	21%	0 00 0 0	56%	22%
Science	2019	25%	32%	33%	25%	21%	40%		32%	1400	40%	22%
Science	2018	23%	30%	36%	15%	20%	47%		63%		33%	23%
Social Studies	2019	33%	41%	40%	39%	32%	44%	*	42%	102	30%	35%
Occide Ottodico	2018	31%	38%	34%	22%	27%	41%		40%		44%	30%
Academic Cross		10,000			22.70	20.20			10,0			5576
Academic Grov Both Subjects	2019	e (All Grad	des Teste	(a) 69	67	66	70	63	77		68	65
DOLL SUDJECTS	2019	69	72	72	65	71	73	75	80		78	68
ELA/Reading	2019	68	71	68	68	65	69	/5	80		64	63
LLARCOUNTY	2019		72	71	63	70	73		79	12	77	68
Mathematics	2018	69 70	73	70	66	66	73		79 75		72	68
iviaulematics	20000	70	73	70 72	67	117.0	71		75 82			68
	2018	/0	/1	12	6/	71	12	8	82	95.	79	68

Indicates that the data for this item were statistically improbable or were reported outside a reasonable range.
 Indicates zero observations reported for this group.
 Indicates results are masked due to small numbers to protect student confidentiality.
 Indicates data reporting is not applicable for this group.

Texas Education Agency 2019-20 School Report Card DEAN LEAMAN J H SCHOOL (079901045)

Prior-Year Non-Proficient and Student Success Initiative STAAR Outcomes

Progress of Prior-Year Non-Proficient Students shows STAAR performance rates for students who did not perform satisfactorily in 2017-18 but did in 2018-19. Student Success Initiative shows rates related to the requirement for students to demonstrate proficiency on the reading and mathematics STAAR in grades 5 and 8. Please note that due to the cancellation of spring 2020 State of Texas Assessments of Academic Readiness (STAAR) due to the COVID-19 pandemic, this year's report is not updated.

	State	District	Campus	African American	Hispanic	White	American Indian	Asian	Pacific Islander	Two or More Races	Econ Disadv
Progress	of Prior-	/ear Non-l	Proficient 9	Students							
Sum of G	rades 4-8	Ě									
Reading 2019	41%	45%	47%	62%	41%	42%		60%	-		46%
2018	38%	44%	42%	*	57%	39%	*	*	-		32%
Mathemat	ics										
2019	45%	49%	49%	64%	35%	48%	27	15	-		50%
2018	47%	45%	44%	*	55%	44%	*	15	57.7	*	
Students	Success	Initiative									
Grade 8 F	Reading										
Students I	Meeting A	oproaches	Grade Leve	elon First ST	AAR Admini	istration					
2019	78%	84%	91%	88%	85%	95%	*	97%	-	91%	85%
Students I	Requiring	Accelerate	d Instruction	n							
2019	22%	16%	9%	13%	15%	5%	0%	3%	-	9%	15%
STAARC	umulative	Met Stand	ard								
2019	85%	89%	97%	95%	93%	98%		100%	-	100%	95%
Grade 8 M	Mathemat	ics									
Students I	Meeting A	oproaches	Grade Leve	on First ST	AAR Admini	istration					
2019	82%	87%	95%	93%	95%	93%	12	100%	1	100%	91%
Students F	Requiring	Accelerate	d Instruction	n							
2019	18%	13%	5%	7%	5%	7%	10	0%	1.70	0%	9%
STAARC	umulative	Met Stand	ard								
2019	88%	91%	98%	99%	98%	98%		100%		100%	96%

Indicates that the data for this item were statistically improbable or were reported outside a reasonable range.
 Indicates zero observations reported for this group.
 Indicates results are masked due to small numbers to protect student confidentiality.
 Indicates data reporting is not applicable for this group.

Important Updates from Nurse Boddie

If a student is waiting for COVID test results - please keep student home, until results are received. Do not send students to school, who are waiting on COVID test results.

ALL students must bring two
(2) masks to school.
Students must be wearing
one mask, as they enter
school or bus.
And keep a second in their
backpack, incase the 1st one
breaks, lost or otherwise
misplaced.
Masks are worn, covering

Masks are worn, covering Mouth AND Nose

Contact Nurse Boddie with any questions kboddie@lcisd.org

1.3 × 84+4 = 245x

MATH TUTORING CLASSES

by NHS Fulshear Students

JOIN US VIA ZOOM

https://lcisd.zoom.us/j/84041703875

Every Wednesday
Math Tutoring
4:30pm to 5:30pm

S= 6 2

Welcome to Leaman! Welcome to Leaman! Frequently Asked Questions

Attendance

Excuses for absences must be submitted within 10 days of the absence. These can be emailed, faxed, or dropped off in the attendance office.

Michelle O'Brien

april.obrien@lcisd.org

Fax: (832) 223-5201

Behavior Expectations

Students follow the P.R.I.D.E. matrix for expected behaviors. The LCISD student code of

LCISD Secondary handbook at AILP.E. and Dance students must this link:
dress out every day. P.E. http://www.lcisd.org/students-uniforms are available for parents/general-information purchase from the coaches for \$25.00 (shirt and shorts). Lockers

are available to store items in the Extracurraces in the Property of the Extracurraces in the Extraction in the Ex

Leaman has a variety of fun organizations. Check out our website for more information at this link:

http://www.lcisd.org/campuses/leaman j_h/extracurricular

Homework

Each teacher's Canvas page will include homework information for their course.

Uniform/Dress Code

Leaman Junior High follows the dress code policy in the LCISD Secondary handbook at this link: http://www.lcisd.org/students-parents/general-information

When a student is out of dress code, he or she will be required to change.

Birthdays

Gifts, cakes, cupcakes, balloons, treat bags, and flowers are not to be sent to school. Invitations to individual parties are not to be distributed at school, during class time.

Lockers

Lockers are optional. There is a mass check out at the beginning of each year. At any other time, if your student wants a locker, they will contact Jennifer Leslie ileslie@lcisd.org

Transportation changes

Submit all changes by 3:00 each day. Students cannot ride the bus home with other students due to limited seating.

Lunchtime

A parent can only provide lunch for his/her child. Students are not allowed to pop popcorn for lunch.

Drinks must be in a clear see-through

Drinks must be in a clear see-through bottle.

Communication

A weekly newsletter will be sent out each Friday. This newsletter contains important information about our upcoming events and current programs.

You will receive a phone reminder about this e-mail each Friday as well.

Cell Phones

Students can only use their phones when permitted by a staff member. If a phone is taken, there will be a \$15.00 fee.

Textbooks

Consumable workbooks and textbooks will be provided in the classroom.

Textbooks (for home usage) can be checked out from Jennifer Leslie jleslie@lcisd.org (if available)

Conferences

To set up a conference with a teacher, counselor, or principal please collection mail or only e.